

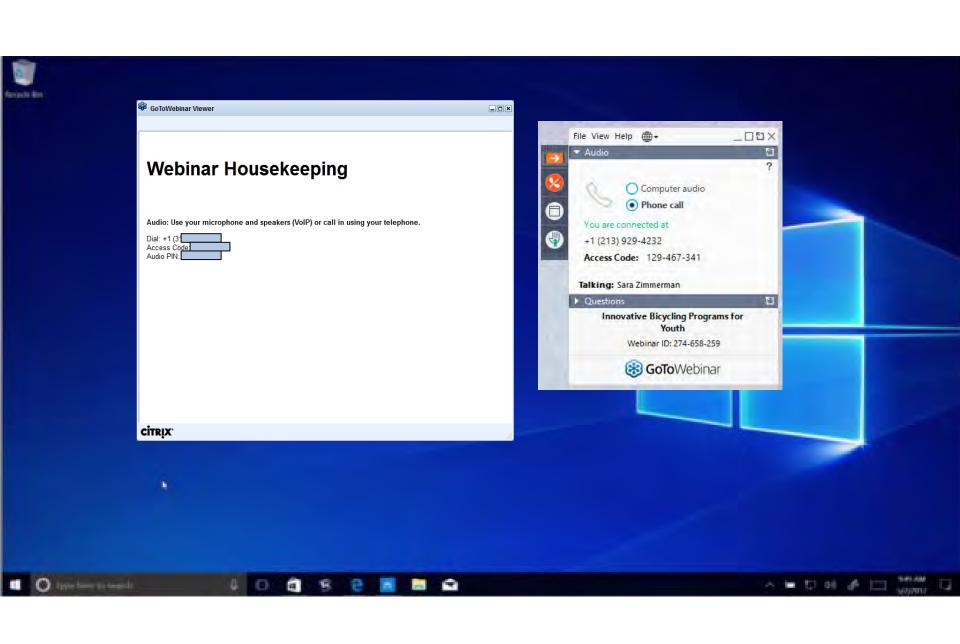


Colorado Safe Routes to School Program Kori Johnson, Michelle Lieberman, Safe Routes Partnership Mara Mintzer, Growing Up Boulder May 13, 2020







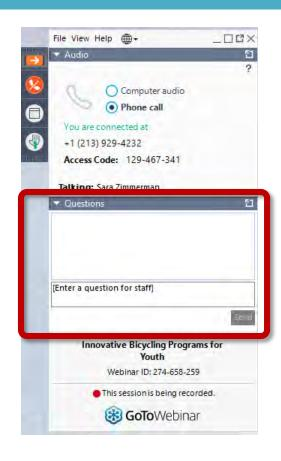


AUDIO CONTROLS





HAVE A QUESTION?



QUESTIONS & COMMENTS

Submit your text questions and comments using the Questions Panel





Community engagement is about relationship-building. How can we create opportunities to authentically connect with one another?

















Try Asking Yourself...

- Why am I here?
- What stories do I carry?
- Where are places/people in this community that
- connect to my interests?

- What stories does this community want to tell?
- How can I help people share their stories?










































MONTGOMERY COUNTY VIRTUAL SAFETY

facebook.com/mocopedsafety/

A Safety Week of Fun Activities

Print out this Safety Week Activity Calendar and mark your daily progress. Complete at least one activity a day. The first 20 children to submit the Safety Week Activity Calendar will win a \$15 Amazon gift card! All submissions will also be entered in a raffle for a Zeal goody bag.

We will accept submissions (tinyurl.com/MoCoSafetyWeek) starting on May 8, 2020, at 5:00 pm. Winners will be notified by email Monday the 11th by 5:00 pm.

Imprime este calendario de actividades de la Semana de la seguridad y marca tu progreso diario. Completa por lo menos una actividad al día. iLos primeros 20 niños que envíen su calendario de actividades de la Semana de la seguridad ganarán una tarjeta de regalo de \$15! Todas las participaciones participarán en una rifa para ganar una bolsa de regalos de Zeal.

Podrán enviar sus calendarios (tinyurl.com/MoCoSafetyWeek) a partir del 8 de mayo de 2020 a las 5:00 p.m. Se notificará por correo electrónico a los ganadores el lunes 11, antes de las 5:00 p.m.

Monday

Madness

- □ Spot the Difference Encuentra la diferencia
- ☐ Traffic Light Brownies
- ☐ Knock, Knock
- ☐ Dump Truck Egg Cart

Tuesday

Trivia

- ☐ Memory Game Juego de memoria
- ☐ Sandwich Cars
- ☐ Solve the Riddles
- ☐ Build Your Own City Streets

Wednesday

Wacky

- □ Traffic Safety Maze Laberinto de seguridad vial
- □ Veggie Train
- □ Zeal Coloring Book
- ☐ Make Your Own Truck

Thursday Thrills

- ☐ Safety Bingo Bingo de seguridad
- ☐ Apple & Grape Cars
- ☐ Scavenger Hunt
- ☐ Stop Light **Bean Bag Toss**

Friday

- ☐ Safety Pledge Juramento de seguridad
- ☐ Hot Dog Cars
- ☐ Build a
- Cardboard Car
- □ Build a Busy Town

Your Name:

Good luck, have fun and stay safe!



MONTGOMERY COUNTY PUBLIC SCHOOLS Expanding Opportunity and Unleashing Potentia









PENNANTS

Colorful pennant flags can make any space feel festive. Easy to design in any shape or style, this multi-purpose décor gives people to show off their community pride.

Where and When to use It: Pennant flags have the flexibility to be whatever you need them to be —window decorations, office art, community building exercises. Make a pennant creation station at your next outreach event or leave a few empty pennants and drawing materials in your office lobby for visitors to complete (bonus points if there is a space to display them!). To add more meaning, ask people to design a pennant focused on a theme relevant to your work or community.

MATERIALS

- Paper cardstock, printer paper, construction paper, tissue paper
- · Markers, colored pencils, crayons
- · Pencils · String · Tape · Mini clothespins
- Optional: Glue sticks, magazine, and colorful decorative paper for pennant collages



INSTRUCTIONS

- Create a pennant template. Pennants are usually triangle-shaped and can easily be designed on a computer or by cutting triangle-shaped pieces of paper.
- Decide on a theme for your pennants. You can include the theme on a pre-made pennant template or display it at your outreach table. Here are a few themes and prompts to get you started:
- . Our community is...
- Celebrate community milestones Founder's Day, school anniversary, grand opening
- Hidden gems What is something you want other people to know about your community that is not usually talked about?
- · Favorite memories
- . Foods from your culture
- . Design a symbol or logo that represents you
- Have participants create their pennants. This is supposed to be fun and freeing, there is no wrong way to complete the activity. As people are creating, encourage conversations about the theme and the art.

 Hang up pennants to decorate an outreach table display or to brighten an indoor space. If this activity is completed in a workshop, have people share their pennants with the group.

Tip: Many communities have their own flag-making traditions. For example, traditional <u>papel picado</u> is decorative Mexican folk art using cut tissue paper to make color banners. Research cultural traditions in your community and incorporate them into your outreach display.

NEXT STEPS

Save pennants to use as decorations for future events.
 Repeat this activity a few times to build a collaborative art piece. See if there are any trends or variations when creating pennants with different groups.

Safe Routes Partnership leads creative community engagement activities to support Vision Zero initiatives in Washington, D.C. All activities can be adapted for different audiences and purposes. Have you tried one out in your community? Let us know!

www.saferoutespartnership.org | facebook.com/SafeRoutesPartnership | Twitter@SafeRoutesNow

Safe Routes Partnership Community Engagement Cards

- Creative engagement activities
- Adaptable for multiple audiences
- Activities Pennants, photo booths, puzzles, and more!
- No art skills required just an open mind.

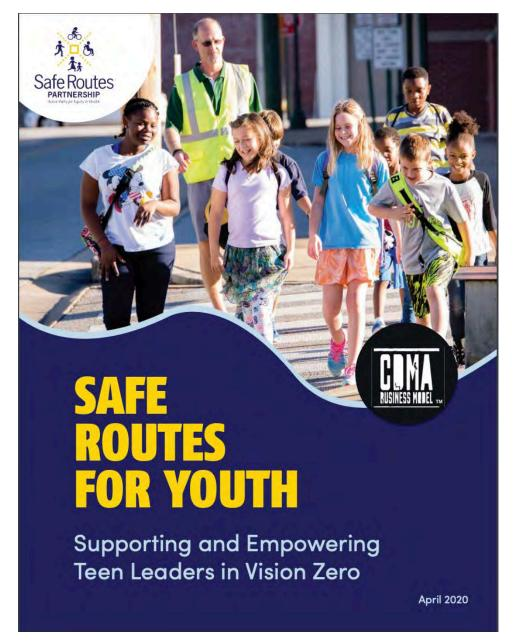


Mara Mintzer Co-Founder and Director Growing Up Boulder

Mara Mintzer is a co-founder and the director of Growing Up Boulder (GUB), Boulder, Colorado, USA's child- and youth-friendly city initiative based out of the University of Colorado Boulder's Community Engagement Design and Research (CEDaR) Center. She presents and writes internationally on the topic of engaging young people in community planning and child-friendly cities. Her TEDx talk, featured on TED.com and called, "How Kids Can Help Design Cities," has received more than 2 million views, and she recently co-authored the book <u>Placemaking with Children and Youth: Participatory Practices for Planning Sustainable Communities</u> with lead authors Victoria Derr and Louise Chawla. Prior to GUB, Mara was director of a community school, where she oversaw child and family support services on an underresourced school campus. She has designed and implemented programs for underrepresented children, families and neighborhoods in New York and California. Mara received her B.A. in Psychology from Brown University and her M.A. in Organizational Psychology from Teachers College, Columbia University.

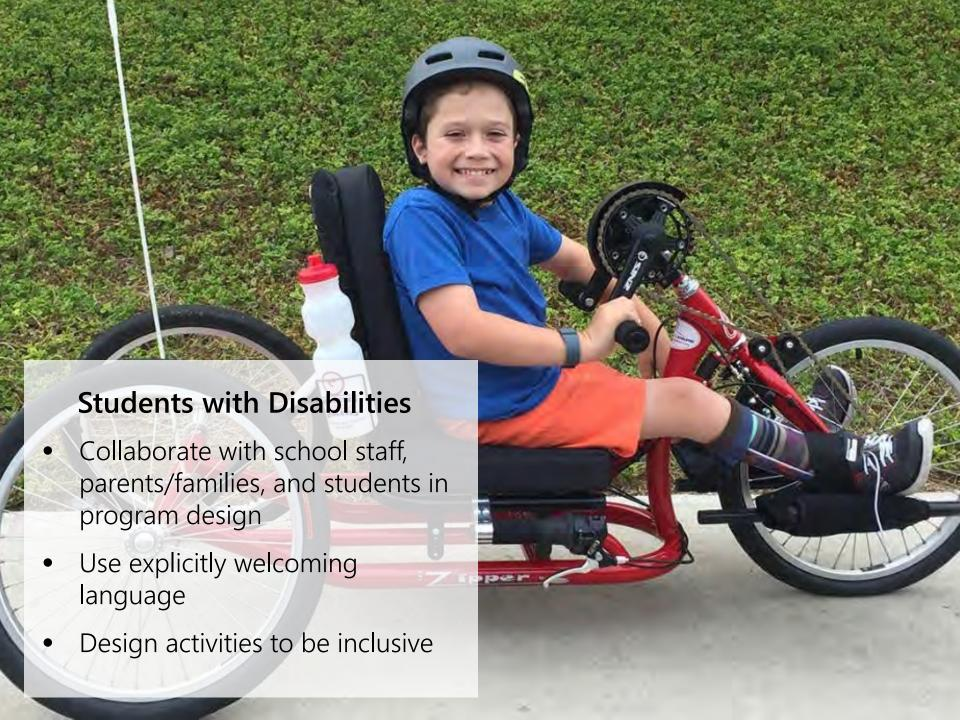






New Toolkit: Safe Routes for Youth

- Strategies for engaging teens
- Integrating SRTS and Vision Zero
- Building innovative partnerships
- Designing and implementing youth safety programs

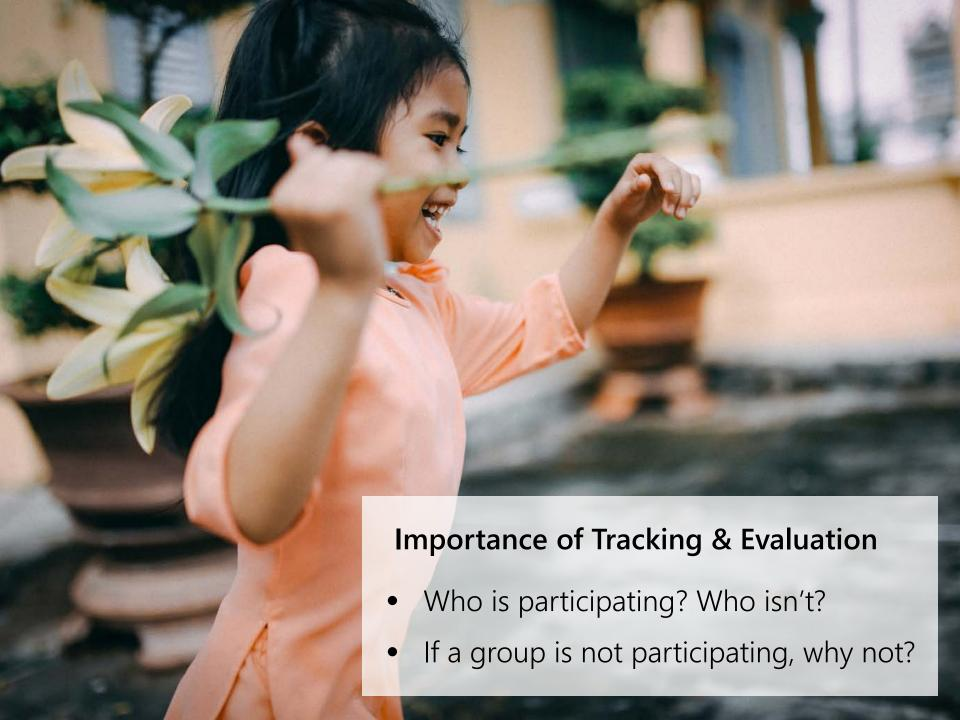




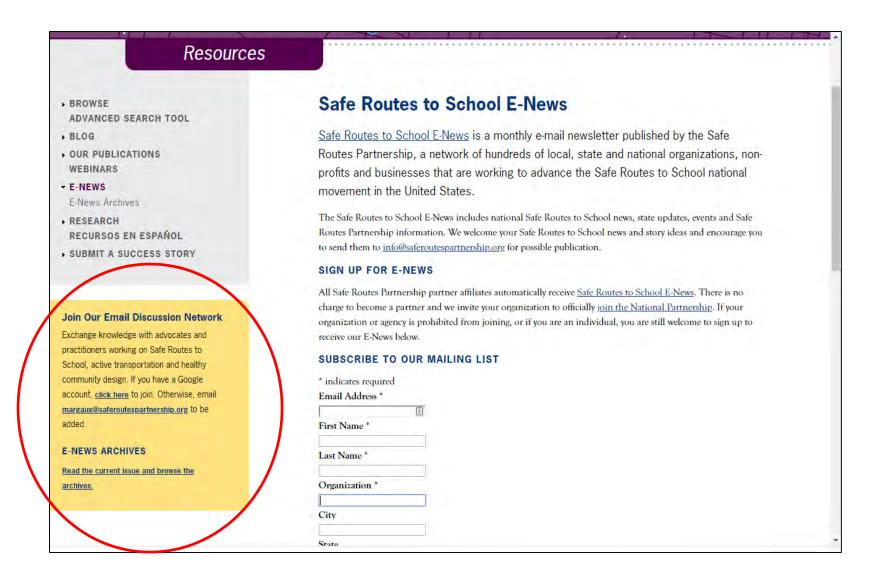


- Provide materials in languages spoken by the community
- Use images along with (or in place of) words
- Learn about participation preferences in person, phone, flyers
- Work with trusted community leaders









Email Discussion Network







Contact Information

Michelle Lieberman, Consulting and Program Support Director michelle@saferoutespartnership.org

Kori Johnson, Program Support Manager kori@saferoutespartnership.org

www.saferoutespartnership.org



Facebook.com/saferoutespartnership



@saferoutesnow

